

Effect of restricted pacifier use in breastfeeding term infants for increasing duration of breastfeeding (Review)

Jaafar SH, Ho JJ, Jahanfar S, Angolkar M

Jaafar SH, Ho JJ, Jahanfar S, Angolkar M. Effect of restricted pacifier use in breastfeeding term infants for increasing duration of breastfeeding. *Cochrane Database of Systematic Reviews* 2016, Issue 8. Art. No.: CD007202. DOI: 10.1002/14651858.CD007202.pub4.

www.cochranelibrary.com



TABLE OF CONTENTS

HEADER	1
ABSTRACT	1
PLAIN LANGUAGE SUMMARY	2
SUMMARY OF FINDINGS FOR THE MAIN COMPARISON	3
BACKGROUND	5
OBJECTIVES	6
METHODS	6
RESULTS	10
Figure 1	11
Figure 2	12
DISCUSSION	13
AUTHORS' CONCLUSIONS	15
ACKNOWLEDGEMENTS	15
REFERENCES	15
CHARACTERISTICS OF STUDIES	17
DATA AND ANALYSES	23
Analysis 1.1. Comparison 1 Restricted pacifier use versus unrestricted, Outcome 1 Proportion of infants exclusively	
breastfed at 3 months	23
Analysis 1.2. Comparison 1 Restricted pacifier use versus unrestricted, Outcome 2 Proportion of infants partially breastfed	
at 3 months	24
Analysis 1.3. Comparison 1 Restricted pacifier use versus unrestricted, Outcome 3 Proportion of infants exclusively	
breastfed at 4 months	24
Analysis 1.4. Comparison 1 Restricted pacifier use versus unrestricted, Outcome 4 Proportion infants partially breastfed at	
4 months	25
FEEDBACK	25
FEEDBACK	25 28
WHAT'S NEW	28
WHAT'S NEW . <	28 28
WHAT'S NEW	28 28 29
WHAT'S NEW	28 28 29 29

[Intervention Review]

Effect of restricted pacifier use in breastfeeding term infants for increasing duration of breastfeeding

Sharifah Halimah Jaafar¹, Jacqueline J Ho², Shayesteh Jahanfar³, Mubashir Angolkar⁴

¹Department of Obstetrics and Gynaecology, Regency Specialist Hospital, Johor Bahru, Malaysia. ²Department of Paediatrics, Penang Medical College, Penang, Malaysia. ³Department of Public Health, School of Population and Public Health, University of British Columbia, Vancouver, Canada. ⁴Women's and Children's Health Research, JN Medical College, Belgaum, India

Contact address: Sharifah Halimah Jaafar, Department of Obstetrics and Gynaecology, Regency Specialist Hospital, No 1 Jalan Suria, Bandar Seri Alam, Johor Bahru, Johor, 81750, Malaysia. drshj65@gmail.com, drsharifah65@gmail.com.

Editorial group: Cochrane Pregnancy and Childbirth Group.

Publication status and date: New search for studies and content updated (no change to conclusions), published in Issue 8, 2016.

Citation: Jaafar SH, Ho JJ, Jahanfar S, Angolkar M. Effect of restricted pacifier use in breastfeeding term infants for increasing duration of breastfeeding. *Cochrane Database of Systematic Reviews* 2016, Issue 8. Art. No.: CD007202. DOI: 10.1002/14651858.CD007202.pub4.

Copyright © 2016 The Cochrane Collaboration. Published by John Wiley & Sons, Ltd.

ABSTRACT

Background

To successfully initiate and maintain breastfeeding for a longer duration, the World Health Organization's *Ten Steps to Successful Breastfeeding* recommends total avoidance of artificial teats or pacifiers for breastfeeding infants. Concerns have been raised that offering the pacifier instead of the breast to calm the infant may lead to less frequent episodes of breastfeeding and as a consequence may reduce breast-milk production and shorten duration of breastfeeding.

Objectives

To assess the effect of restricted versus unrestricted pacifier use in healthy full-term newborns whose mothers have initiated breastfeeding and intend to exclusively breastfeed, on the duration of breastfeeding, other breastfeeding outcomes and infant health.

Search methods

We searched the Cochrane Pregnancy and Childbirth Group's Trials Register (30 June 2016) and reference lists of retrieved studies.

Selection criteria

Randomised and quasi-randomised controlled trials comparing restricted versus unrestricted pacifier use in healthy full-term newborns who have initiated breastfeeding.

Data collection and analysis

Two review authors independently assessed trials for inclusion and risk of bias, extracted data and checked them for accuracy. The quality of the evidence was assessed using the GRADE approach.

Main results

We found three trials (involving 1915 babies) for inclusion in the review, but have included only two trials (involving 1302 healthy fullterm breastfeeding infants) in the analysis. Meta-analysis of the two combined studies showed that pacifier use in healthy breastfeeding infants had no significant effect on the proportion of infants exclusively breastfed at three months (risk ratio (RR) 1.01; 95% confidence interval (CI) 0.96 to 1.07, two studies, 1228 infants), and at four months of age (RR 1.01; 95% CI 0.94 to 1.09, one study, 970 infants, *moderate-quality evidence*), and also had no effect on the proportion of infants partially breastfed at three months (RR 1.00; 95% CI 0.98 to 1.02, two studies, 1228 infants), and at four months of age (RR 0.99; 95% CI 0.97 to 1.02, one study, 970 infants). None of the included trials reported data on the other primary outcomes, i.e. duration of partial or exclusive breastfeeding, or secondary outcomes: breastfeeding difficulties (mastitis, cracked nipples, breast engorgement); infant's health (dental malocclusion, otitis media, oral candidiasis; sudden infant death syndrome (SIDS)); maternal satisfaction and level of confidence in parenting. One study reported that avoidance of pacifiers had no effect on cry/fuss behavior at ages four, six, or nine weeks and also reported no effect on the risk of weaning before age three months, however the data were incomplete and so could not be included for analysis.

Authors' conclusions

Pacifier use in healthy term breastfeeding infants, started from birth or after lactation is established, did not significantly affect the prevalence or duration of exclusive and partial breastfeeding up to four months of age. Evidence to assess the short-term breastfeeding difficulties faced by mothers and long-term effect of pacifiers on infants' health is lacking.

PLAIN LANGUAGE SUMMARY

Effect of restricted pacifier use on duration of breastfeeding in full-term infants

What is the issue and why is it important?

A pacifier, used to calm an infant, has become a cultural norm in many parts of the world. Unlimited pacifier use might cause nipple confusion in newborn and hence early termination of breastfeeding. We wanted to explore the effect of restricting the use of a pacifier on the duration of breastfeeding.

What evidence did we find?

We updated the search on 30 June 2016. We identified three studies, with a total of 1915 babies. One study could not be included in the analysis and so findings are based on two studies involving 1302 infants. The mothers in the studies were motivated to breastfeed recruited immediately after birth and at two weeks of life, respectively. We found that unrestricted use of a pacifier did not affect the proportion of infants exclusive or partial breastfeeding at three and four months. The studies were remarkably consistent. We judged this to be *moderate-quality evidence*. There was no information on the effect of pacifier use on any breastfeeding difficulties experienced by the mothers, maternal satisfaction, infant crying and fussing and infant problems such as otitis media and dental malocclusion.

What does this mean?

In motivated mothers, there is *moderate-quality evidence* that pacifier use in healthy term breastfeeding infants before and after lactation is established does not reduce the duration of breastfeeding up to four months of age. However, there is insufficient information on the potential harms of pacifiers on infants and mothers. Until further information becomes available on the effects of pacifiers on the infant, mothers who are well-motivated to breastfeed should be encouraged to make a decision on the use of a pacifier based on personal preference.

SUMMARY OF FINDINGS FOR THE MAIN COMPARISON [Explanation]

Pacifier use versus pacifier restriction for increasing duration of breastfeeding

Patient or population: healthy full-term newborns whose mothers have initiated breastfeeding and intend to exclusively breastfeed

Settings: multi-centre trial carried out at 5 tertiary centres in Argentina

Intervention: restricted pacifier use

Comparison: no restriction in pacifier use

Outcomes	Illustrative comparative	e risks* (95% CI)	Relative effect (95% CI)	No of Participants (studies)	Quality of the evidence (GRADE)	Comments
	Assumed risk	Corresponding risk	_			
	Control	Pacifier use versus pacifier restriction				
Proportion of infants exclusively breastfed at 4-6 months	Study population		RR 1.01 (0.94 to 1.09)	970 (1 study)	$\oplus \oplus \oplus \bigcirc$ moderate ¹	Not downgraded for study limitations (lack of blinding of the in- tervention as there was
	743 per 1000	751 per 1000 (699 to 810)				blinding of the outcome assessor and outcome is objective)
Duration of full or ex- clusive breastfeeding	Outcome not reported					
Breastfeeding difficul- ties	Outcome not reported					
Maternal satisfaction and level of confidence in parenting	Outcome not reported					
Infant otitis media	Outcome not reported					

sion

*The basis for the **assumed risk** (e.g. the median control group risk across studies) taken from the included studies. The **corresponding risk** (and its 95% confidence interval) is based on the assumed risk in the comparison group and the **relative effect** of the intervention (and its 95% CI). **Cl:** Confidence interval; **RR:** Risk ratio.

GRADE Working Group grades of evidence

High quality: Further research is very unlikely to change our confidence in the estimate of effect.

Moderate quality: Further research is likely to have an important impact on our confidence in the estimate of effect and may change the estimate.

Low quality: Further research is very likely to have an important impact on our confidence in the estimate of effect and is likely to change the estimate.

Very low quality: We are very uncertain about the estimate.

Evidence obtained from only one study and so downgraded for imprecision

BACKGROUND

Description of the condition

The World Health Organization (WHO) Expert Consultation recommends that infants be exclusively breastfed (the infant receives only breast milk with no other liquids including water or solids) up to the first six months of life and as a dietary supplement thereafter. In order to successfully initiate and maintain breastfeeding for a longer duration, and avoid supplementary feeding, the WHO's *Ten Steps to Successful Breastfeeding* recommends artificial teats or pacifiers should not be given for breastfeeding infants (WHO 1998).

The pacifier, a non-nutritive sucking device, which is also called the dummy or teether is a smooth rubber or plastic object that is given to an infant to suck on, in an attempt to provide comfort and to stop crying. Its use has been documented since 1000 B.C. (Kramer 2001; Levin 1971). Infants have a biological need to suck, which includes non-nutritive sucking (NNS) on fingers, thumbs, and pacifiers (Neifert 1995). NNS is considered normal for infants and it often starts in the womb. The prevalence of NNS in a society depends on ethnic and social-economic factors and childcare practices and has become a cultural norm in many parts of the world as a device used to calm the infant (Barros 1995).

Pacifiers are often believed to be harmless or even necessary and beneficial for infants' development (Victora 1997), especially for preterm infants. They provide a calming effect and have been used for pain and anxiety prevention. A meta-analysis of seven case-control studies (Hauck 2005) demonstrated an association between pacifier use and a reduction in the risk of sudden infant death syndrome (SIDS). Many hospitals have traditionally provided pacifiers at birth.

Some observational studies (Levi 2002; Ullah 2003; Vogel 2001) suggest that early infant exposure to a pacifier may interfere with breast-milk production and lead to early discontinuation of breast-feeding by three to six months (Boccolini 2015; Mascarenhas 2006) and overall breastfeeding by 12 months (Scott 2005). This is perhaps due to less frequent episodes of breastfeeding, ineffective sucking on the breasts which may lead to increased breastfeeding difficulty and thus, decreased maternal motivation to breastfeed.

Description of the intervention

For this review, the intervention is the restriction of pacifiers in breastfeeding infants. With restricted pacifier use, mothers should be advised to initiate breastfeeding early, breastfeed their infant on demand and to avoid offering the pacifier or artificial teats unless medically indicated for a short duration. Information might be given on the possible effects of pacifier use on breast-milk production, including the possibility of nipple confusion and the effect of reduced sucking at the breast. Mothers could be taught alternative methods to manage their infants' fuss and cry instead of using a pacifier to calm and soothe them. Using a pacifier between the feeds sparingly or occasionally for a short duration to calm the infant from pain or anxiety when other effort has failed or for the control of procedural pain is thought to be unlikely to affect the frequency of breastfeeding (Vogel 2001), or cause breastfeeding difficulty (Ullah 2003) and hence, it should be left to the mother's discretion to decide on their infant's need after ensuring that breastfeeding frequency is not compromised. The control intervention is unrestricted pacifier use where a pacifier could be offered liberally to the infant to suck on for many hours a day between the feeds without any clear medical reason.

How the intervention might work

It has been suggested that avoidance or restricted daily usage of pacifier in breastfeeding infants, especially in the first few weeks of life until breastfeeding is fully established, is beneficial in increasing the duration of breastfeeding (Boccolini 2015; Levi 2002) as it allow infants to be exclusively breastfed without interference. Studies have shown that breast-milk production and supply are maintained by frequent suckling of the breast and nipple stimulation by the infant (Aarts 1999; Neville 1988). In order to breastfeed successfully, infants must learn to attach and suckle properly at the breast. Effective breast sucking technique requires the infant to have a wide open mouth, with the tongue under the areola and requires slow and deep sucks, whereas sucking on a pacifier is superficial sucking, with short and fast sucks using minimal effort (Gomes 2006; Righard 1992).

The difference in oral dynamics between sucking on the breasts and sucking on a pacifier might cause 'nipple confusion', which might lead to ineffective sucking of breast milk (Gomes 2006; Neifert 1995). Incorrect latching onto the breasts and superficial sucking on the mother's nipple may lead to a cracked nipple and mastitis, which might further impede breastfeeding. In addition, frequent and prolonged use of pacifier might lead to the development of a preference for an artificial teat instead of the mother's nipple. As a consequence, it would not only reduce a mother's breast-milk production causing early weaning of breastfeeding (Howard 1999; Righard 1998), but it might also increase the fuss and cry due to inadequate breast-milk supply, which might result in the mother supplementing her infant with formula milk. Interestingly, there is evidence to suggest that the pacifiers may have a positive effect on breastfeeding. This might be because they may help to take the infant off the breast and thereby increase the interval between feedings and possibly increase breast-milk intake by the infant (Victora 1997). Observational evidence also indicates that occasional use of the pacifier has no effect on breastfeeding duration compared to daily pacifier use (Ullah 2003; Vogel 2001) and thus it remains unclear whether pacifiers are an independent causal factor for reducing breastfeeding duration.

Why it is important to do this review

Conventional wisdom and that derived from observational studies holds that pacifiers interfere with breastfeeding and significantly decrease breastfeeding duration, but this association has not been confirmed by high-quality studies (Kair 2013; O'Connor 2009). There is some evidence that pacifiers may have a beneficial effect in preventing SIDS including in breastfed infants (Hauck 2005) and many practitioners and hospitals recommend their use during sleep time. However, some breastfeeding advocates have expressed concern that promotion of pacifier use to be protective against SIDS, is inconsistent with promotion of breastfeeding. A more recent meta-analysis of 18 case-control studies (Hauck 2011) suggested that breastfeeding itself might also be protective against SIDS, especially when breastfeeding is exclusive. Other studies have suggested an association between long-term sucking on the pacifier and increased risk of recurrent acute otitis media (Jackson 1999), oral candidiasis (Darwazeh 1995) and dental malocclusion (Caglar 2005). However a systematic review (Pinelli 2000) reported that decreasing the use of the pacifier around age two and discontinuing by age four might minimise the development of malocclusion.

Nevertheless, pacifier use is a cultural norm and a lifestyle choice. The current available evidence is not yet clear yet on the impact of pacifier use on breastfeeding duration or exclusivity. It also remains unclear whether early breastfeeding cessation and a maternal intention to wean the infant from exclusive breastfeeding precedes the use of a pacifier or vice versa. It is possible that a mother may have experienced breastfeeding difficulties early and intended to stop breastfeeding by introducing the pacifier to the infant in preparation to take on bottle feeding.

Therefore, the aim of this review is to study the effect of restricted pacifier exposure in healthy infants whose mothers have initiated breastfeeding and intend to exclusively breastfeed, on the duration of breastfeeding and infant health.

OBJECTIVES

To assess the effect of restricted pacifier use versus unrestricted pacifier use in healthy full-term newborns whose mothers have initiated breastfeeding and intend to exclusively breastfeed, on the duration of breastfeeding, other breastfeeding outcomes and infant health.

METHODS

Criteria for considering studies for this review

Types of studies

All randomised controlled trials including quasi-randomised trials and cluster-randomised trials. Cross-over trials were not eligible for inclusion.

Types of participants

Healthy full-term newborns whose mothers have initiated breastfeeding and intend to exclusively breastfeed regardless of whether they were born at home or in hospital. We planned to exclude studies including newborns exposed to bottle feeding prior to enrolment.

Types of interventions

Advice against pacifier use (restricted) compared with unrestricted or actively encouraged use of a pacifier in breastfeeding infants from postpartum period till six months of age.

Types of outcome measures

Definition of breastfeeding and partial breastfeeding

Full or exclusive breastfeeding is defined as no food (solid or liquid including water) other than breast milk. Almost exclusive breastfeeding allows infrequent supplemental liquids, other than milk formula, and in partial breastfeeding other milk supplements are regularly given along with breastfeeding (Labbok 1990).

Primary outcomes

Duration of breastfeeding as measured by one of the following.

1. Prevalence or proportion of infants being fully or partially breastfed at three, four and six months of age.

2. Duration of full or exclusive breastfeeding (months) as defined by Labbok 1990.

3. Duration of any or partial breastfeeding (months).

Secondary outcomes

1. Breastfeeding difficulties (cracked nipples, breast engorgement, mastitis).

- 2. Maternal satisfaction and level of confidence in parenting.
- 3. Episodes/frequency of infant crying and fussing per day.
- 4. Incidence of sudden infant death syndrome (SIDS).
- 5. Infant oral candidiasis.
- 6. Infant otitis media.
- 7. Infant dental malocclusion.

Search methods for identification of studies

The following methods section of this review is based on a standard template used by the Cochrane Pregnancy and Childbirth Group.

Electronic searches

We searched the Cochrane Pregnancy and Childbirth Group's Trials Register by contacting their Information Specialist (30 June 2016).

The Register is a database containing over 22,000 reports of controlled trials in the field of pregnancy and childbirth. For full search methods used to populate the Pregnancy and Childbirth Group's Trials Register including the detailed search strategies for CENTRAL, MEDLINE, Embase and CINAHL; the list of handsearched journals and conference proceedings, and the list of journals reviewed via the current awareness service, please follow this link to the editorial information about the Cochrane Pregnancy and Childbirth Group in the Cochrane Library and select the '*Specialized Register*' section from the options on the left side of the screen.

Briefly, the Cochrane Pregnancy and Childbirth Group's Trials Register is maintained by their Information Specialist and contains trials identified from:

1. monthly searches of the Cochrane Central Register of Controlled Trials (CENTRAL);

- 2. weekly searches of MEDLINE (Ovid);
- 3. weekly searches of Embase (Ovid);
- 4. monthly searches of CINAHL (EBSCO);

5. handsearches of 30 journals and the proceedings of major conferences;

6. weekly current awareness alerts for a further 44 journals plus monthly BioMed Central email alerts.

Search results are screened by two people and the full texts of all relevant trial reports identified through the searching activities described above are reviewed. Based on the intervention described, each trial report is assigned a number that corresponds to a specific Pregnancy and Childbirth Group review topic (or topics), and is then added to the Register. The Information Specialist searches the Register for each review using this topic number rather than keywords. This results in a more specific search set which has been fully accounted for in the relevant review sections (Included studies; Excluded studies).

Searching other resources

We searched the reference lists of retrieved studies. We did not apply any language or date restrictions.

Data collection and analysis

For methods used in previous versions of this review, *see* Jaafar 2011; Jaafar 2012.

For this update, we planned to use the following methods to assess the one report identified as a result of the updated search. Unfortunately, no new studies were included in this update.

The following methods section of this review is based on a standard template used by Cochrane Pregnancy and Childbirth.

Selection of studies

Two review authors independently assessed for inclusion the potential study identified as a result of the search strategy. We resolved any disagreement through discussion or, if required, we consulted the third review author.

Data extraction and management

We designed a form to extract data. In the previous version of this review (Jaafar 2012), for eligible studies, two review authors extracted the data using the agreed form. We resolved discrepancies through discussion or, if required, we consulted the third review author. Data were entered into Review Manager software (RevMan 2014) and checked for accuracy.

When information regarding any of the above was unclear, we planned to contact authors of the original reports to provide further details.

Assessment of risk of bias in included studies

In the previous version of this review (Jaafar 2012), two review authors independently assessed risk of bias for each study using the criteria outlined in the *Cochrane Handbook for Systematic Reviews of Interventions* (Higgins 2011). Any disagreement was resolved by discussion or by involving a third assessor.

(1) Random sequence generation (checking for possible selection bias)

We described for each included study the method used to generate the allocation sequence in sufficient detail to allow an assessment of whether it should produce comparable groups.

We assessed the method as:

• low risk of bias (any truly random process, e.g. random number table; computer random number generator);

 high risk of bias (any non-random process, e.g. odd or even date of birth; hospital or clinic record number);

• unclear risk of bias.

(2) Allocation concealment (checking for possible selection bias)

We described for each included study the method used to conceal allocation to interventions prior to assignment and assessed whether intervention allocation could have been foreseen in advance of, or during recruitment, or changed after assignment. We assessed the methods as:

- low risk of bias (e.g. telephone or central randomisation; consecutively numbered sealed opaque envelopes);
- high risk of bias (open random allocation; unsealed or nonopaque envelopes, alternation; date of birth);
 - unclear risk of bias.

(3.1) Blinding of participants and personnel (checking for possible performance bias)

We described for each included study the methods used, if any, to blind study participants and personnel from knowledge of which intervention a participant received. We considered that studies were at low risk of bias if they were blinded, or if we judged that the lack of blinding unlikely to affect results. We assessed blinding separately for different outcomes or classes of outcomes. We assessed the methods as:

• low, high or unclear risk of bias for participants;

• low, high or unclear risk of bias for personnel.

(3.2) Blinding of outcome assessment (checking for possible detection bias)

We described for each included study the methods used, if any, to blind outcome assessors from knowledge of which intervention a participant received. We assessed blinding separately for different outcomes or classes of outcomes.

We assessed methods used to blind outcome assessment as:

• low, high or unclear risk of bias.

(4) Incomplete outcome data (checking for possible attrition bias due to the amount, nature and handling of incomplete outcome data)

We described for each included study, and for each outcome or class of outcomes, the completeness of data including attrition and exclusions from the analysis. We stated whether attrition and exclusions were reported and the numbers included in the analysis at each stage (compared with the total randomised participants), reasons for attrition or exclusion where reported, and whether missing data were balanced across groups or were related to outcomes. Where sufficient information was reported, or could be supplied by the trial authors, we planned to re-include missing data in the analyses which we undertook.

We assessed methods as:

• low risk of bias (e.g. no missing outcome data; missing outcome data balanced across groups);

• high risk of bias (e.g. numbers or reasons for missing data imbalanced across groups; 'as treated' analysis done with substantial departure of intervention received from that assigned at randomisation);

• unclear risk of bias.

(5) Selective reporting (checking for reporting bias)

We described for each included study how we investigated the possibility of selective outcome reporting bias and what we found. We assessed the methods as:

• low risk of bias (where it is clear that all of the study's prespecified outcomes and all expected outcomes of interest to the review have been reported); • high risk of bias (where not all the study's pre-specified outcomes have been reported; one or more reported primary outcomes were not pre-specified; outcomes of interest are reported incompletely and so cannot be used; study fails to include results of a key outcome that would have been expected to have been reported);

• unclear risk of bias.

(6) Other bias (checking for bias due to problems not covered by (1) to (5) above)

We described for each included study any important concerns we had about other possible sources of bias.

(7) Overall risk of bias

We made explicit judgements about whether studies were at high risk of bias, according to the criteria given in the *Handbook* (Higgins 2011). With reference to (1) to (6) above, we planned to assess the likely magnitude and direction of the bias and whether we considered it is likely to impact on the findings. In future updates, we will explore the impact of the level of bias through undertaking sensitivity analyses - *see* Sensitivity analysis.

Assessment of the quality of the evidence using the GRADE approach

For this update (2016) the quality of the evidence was assessed using the GRADE approach as outlined in the GRADE handbook in order to assess the quality of the body of evidence relating to the following outcomes for the main comparisons of unrestricted pacifier versus no pacifier use in breastfeeding infants. Primary outcomes

1. Prevalence or proportion of infants fully breastfed four to six months of age.

2. Duration of full or exclusive breastfeeding (months). Secondary outcomes

1. Breastfeeding difficulties such as cracked nipples, breast engorgement, mastitis.

2. Maternal satisfaction and level of confidence in parenting.

- 3. Infant otitis media.
- 4. Infant dental malocclusion.

We used GRADEpro Guideline Development Tool to import data from Review Manager 5.3 (RevMan 2014) in order to create a 'Summary of findings' table. A summary of the intervention effect and a measure of quality for each of the above outcomes was produced using the GRADE approach. The GRADE approach uses five considerations (study limitations, consistency of effect, imprecision, indirectness and publication bias) to assess the quality of the body of evidence for each outcome. The evidence can be downgraded from 'high quality' by one level for serious (or by two levels for very serious) limitations, depending on assessments for risk of bias, indirectness of evidence, serious inconsistency, imprecision of effect estimates or potential publication bias.

Measures of treatment effect

Dichotomous data

For dichotomous data, we presented results as summary risk ratio with 95% confidence intervals.

Continuous data

Had we encountered continuous outcomes, we would have reported the mean difference if outcomes were measured in the same way between trials. We would have used the standardised mean difference to combine trials that measured the same outcome, but used different methods.

Unit of analysis issues

Cluster-randomised trials

Had we identified any cluster-randomised trials, we would have included them in the analyses along with individually-randomised trials. We would have adjusted their sample sizes or standard errors using the methods described in the Handbook [Section 16.3.4 or 16.3.6] using an estimate of the intracluster correlation co-efficient (ICC) derived from the trial (if possible), from a similar trial or from a study of a similar population. If we had used ICCs from other sources, we would have reported this and conducted sensitivity analyses to investigate the effect of variation in the ICC. If we had identified both cluster-randomised trials and individuallyrandomised trials, we planned to synthesise the relevant information. We would have considered it reasonable to combine the results from both if there was little heterogeneity between the study designs and the interaction between the effect of intervention and the choice of randomisation unit was considered to be unlikely. We would have also acknowledged heterogeneity in the randomisation unit and performed a sensitivity analysis to investigate the effects of the randomisation unit.

Cross-over trials

Cross-over trials were not eligible for inclusion.

Other unit of analysis issues

Had the included studies recruited twins, we would have reported the proportion of twins in the study and described how these were dealt with in the randomisation process.

Dealing with missing data

For included studies, levels of attrition were noted. In future updates, if more eligible studies are included, the impact of including studies with high levels of missing data in the overall assessment of treatment effect will be explored by using sensitivity analysis. For all outcomes, analyses were carried out, as far as possible, on an intention-to-treat basis i.e. we attempted to include all participants randomised to each group in the analyses. The denominator for each outcome in each trial was the number randomised minus any participants whose outcomes were known to be missing.

Assessment of heterogeneity

We assessed statistical heterogeneity in each meta-analysis using the Tau², I² and Chi² statistics. We regarded heterogeneity as substantial if an I² was greater than 30% and either the Tau² was greater than zero, or there was a low P value (less than 0.10) in the Chi² test for heterogeneity. Had we identified substantial heterogeneity (above 30%), we planned to explore it by pre-specified subgroup analysis.

Assessment of reporting biases

In future updates, if there are 10 or more studies in the metaanalysis, we will investigate reporting biases (such as publication bias) using funnel plots. We will assess funnel plot asymmetry visually. If asymmetry is suggested by a visual assessment, we will perform exploratory analyses to investigate it.

Data synthesis

We carried out statistical analysis using the Review Manager software (RevMan 2014). We used fixed-effect meta-analysis for combining data where it was reasonable to assume that studies were estimating the same underlying treatment effect: i.e. where trials were examining the same intervention, and the trials' populations and methods were judged sufficiently similar.

If there was clinical heterogeneity sufficient to expect that the underlying treatment effects differed between trials, or if substantial statistical heterogeneity was detected, we planned to use randomeffects meta-analysis to produce an overall summary, if an average treatment effect across trials was considered clinically meaningful. The random-effects summary would have been treated as the average of the range of possible treatment effects and we would have discussed the clinical implications of treatment effects differing between trials. If the average treatment effect was not clinically meaningful, we planned not to combine trials. If we had used random-effects analyses, the results would have been presented as the average treatment effect with 95% confidence intervals, and the estimates of Tau² and I².

Subgroup analysis and investigation of heterogeneity

Had we identified substantial heterogeneity, we would have investigated it using subgroup analyses and sensitivity analyses. We would have considered whether an overall summary was meaningful, and if it was, we would have used random-effects analysis to produce it.

We planned to carry out the following subgroup analyses:

- 1. primiparous versus multiparous mother;
- 2. vaginal delivery versus cesarean section.

We planned to use the following outcomes in subgroup analyses: 1. duration of full breastfeeding (months);

2. duration of any or partial breastfeeding (months);

3. prevalence or proportion of infants being fully or partially breastfed at three, four and six months of age.

However, we were unable to carry out subgroup analysis in this update due to lack of data.

In future updates, if subgroup analysis is possible, we will assess subgroup differences by interaction tests available within RevMan (RevMan 2014). We will report the results of subgroup analyses quoting the Chi² statistic and P value, and the interaction test I² value.

Sensitivity analysis

We planned to carry out sensitivity analyses to explore the effect of trial quality assessed by concealment of allocation, high attrition rates, or both, with poor quality studies being excluded from the analyses in order to assess whether this makes any difference to the overall result. However, we were unable to carry out sensitivity analysis due to lack of data in this update.

RESULTS

Description of studies

Results of the search

For the previous version of this review (Jaafar 2012), we identified nine reports of five randomised controlled trials (RCTs). We included three studies and excluded two. For this update we identified one new trial report, which we excluded (Feldens 2013).

Included studies

See Characteristics of included studies. We included three studies involving 1915 babies (Jenik 2009; Kramer 2001; Schubiger 1997). However, only two of these studies (involving 1302 babies: Jenik 2009; Kramer 2001) contribute data to the analyses. Jenik 2009: a multicentre trial evaluated pacifier use in breastfeeding infants once lactation was well-established to see whether

it reduced the prevalence or duration of breastfeeding. A total of 1021 mothers highly motivated to breastfeed were recruited and randomly assigned to whether pacifier was offered (n = 528) or not offered (n = 493). The study was designed as a non-inferiority trial and only mothers who were already successfully breastfeeding at two weeks and who indicated their intention to continue to do so for at least three months were enrolled. Mothers with breast problems that could interfere with breastfeeding (sore nipples, mastitis, inverted nipples, breast surgery) were not included. Participating mothers were interviewed at one, two, three, four, five, six, eight, 10 and 12 months after birth or until breastfeeding ended. Interviews were conducted by a research assistant using a structured questionnaire designed to assess exclusive or any breastfeeding prevalence, duration of breastfeeding and whether the baby had used a pacifier. The primary outcome was prevalence of exclusive breastfeeding at three months. The main secondary outcomes were the prevalence of exclusive and any breastfeeding and duration of any breastfeeding. Primary analysis was by intention-to-treat. Comparison between the two groups in the study did not show any difference in the baseline characteristics namely the infant birthweight, mode of delivery, maternal age and education, and onset of breastfeeding.

Kramer 2001: a double-blind RCT, examined whether or not regular pacifier use is related to weaning by three months of age. A total of 281 healthy breastfeeding women who intended to breastfeed their infant longer and their healthy term singleton infants were recruited in the immediate postnatal period prior to discharge from hospital and randomised to one of two counselling interventions provided by a trained research nurse. In the experimental group (n = 140) the mother was asked to avoid pacifier use when the infant cried or fussed and to first offer the breast and, failing that, to try carrying or rocking the infant. In the control group (n = 141) all options were discussed for calming the infant, including breastfeeding, carrying, rocking and pacifier use. To ascertain the outcome, mothers were asked to complete a validated behaviour diary on three consecutive days, when their infants were four, six and nine weeks of age. Study mothers were interviewed at three months by a research assistant who was blinded to the intervention status of the mother. A total of 258 (91.8%) mother-infant pairs completed three months follow-up.

Schubiger 1997: a multicentre prospective randomised trial evaluating whether avoidance of bottles and pacifiers in the first five days of life affected long-term breastfeeding performance. In order to participate, hospitals were required to have established functioning breastfeeding programmes with early initiation of breastfeeding, lactation consultants, unrestricted rooming-in and a policy of restricted infant formula supplements. A total of 602 healthy term infants of mothers who intended to stay in the hospital for five days postpartum and planned to breastfeed for three months or more were selected and randomly assigned to the experimental group (n = 294) where breastfeeding was encouraged and pacifiers and all forms of artifical teats were forbidden, and to the control

group (n = 308) where pacifiers were offered without restriction to breastfeeding infants. In both groups, the fluid supplements during the first five days, consisting of a 10% dextrin-maltose solution, were allowed when medically indicated and it was given by cup or spoon in the experimental group and by bottle in the control group. Upon discharge from hospital it was left to the mothers of both groups to decide whether or not to use pacifier and/or bottle. Questionnaires were sent to the mothers at two, four and six months to request feedback on breastfeeding, introduction of supplementary nutrition and use of pacifiers. For the hospital outcomes at five days of life only 180 in the experiment group were analysed after 114 (39%) were excluded for protocol violations, of which 70 were due to use of pacifier. In the control group there were 17 (5.5%) exclusions for protocol violations at five days of life. Follow-up data at two, four and six months was collected from the 70 infants who had protocol violations for use of pacifier and were included in the analysis. In addition, loss to follow-up of 23 (restricted pacifier) and 13 (controls) was reported. It is not clear whether this applies to all three time points.

In the previous version of the review, we excluded Schubiger 1997 from the analysis due to it being at high risk of bias for incomplete outcome data, with incomplete outcome data of nearly 40% in the intervention group, which exceeded our pre-specified 20% attrition limit. However, in this update we have updated the

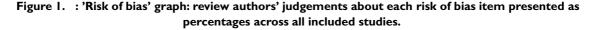
methods and re-assessed this study. We decided we would now include this study in the analysis and examine the effect of high attrition by conducting sensitivity analysis. However, there were insufficient data for our pre-specified outcomes to be included in the analysis due to unclear denominators for the four- and sixmonth time points. We have contacted the authors for clarification of these data.

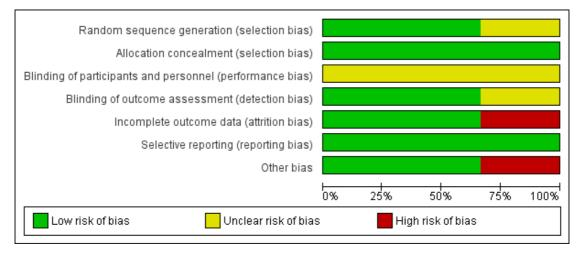
Excluded studies

We excluded three studies from the review (Collins 2004; Feldens 2013; Howard 2003). One study (Collins 2004) compared the use of bottles and pacifiers versus cup feeding in preterm breastfeeding infants who wanted to breastfeed their infant. Howard 2003 compared the effect of early versus late pacifier use in term infants on duration of breastfeeding. The intervention for the other excluded study identified during this update, (Feldens 2013) was home visits to advise mothers about breastfeeding and pacifier use and the outcome was the risk of pacifier use. For further information, *see* Characteristics of excluded studies.

Risk of bias in included studies

See Figure 1 for a 'Risk of bias' graph and Figure 2 for a 'Risk of bias' summary.








Figure 2. 'Risk of bias' summary: review authors' judgements about each risk of bias item for each included study.

Allocation

Two included studies employed computerised central randomisation (Jenik 2009; Kramer 2001). Both studies used consecutively numbered, opaque sealed envelopes but in the third trial (Schubiger 1997), the method of randomisation was not described and we rated this trials as 'unclear'. All three studies were at low risk of allocation concealment.

Blinding

Two studies reported blinding of research nurse and outcome assessors (Jenik 2009; Kramer 2001). In both studies blinding of the care-giver was not mentioned. It would not be feasible to blind participants to the intervention. One study did not mention whether there was any blinding (Schubiger 1997).

Incomplete outcome data

Overall, the dropout rate was less than 10% from both arms, i.e. 4.9% versus 4.5% in Jenik 2009, 9.3% versus 7.1% in Kramer 2001, respectively. However, in Schubiger 1997, the total dropout rate (lost to follow-up and protocol violations) was 22% versus 9.7%, respectively. We judged this imbalance to be high risk of bias.

Selective reporting

We detected no selective reporting and all expected outcomes were reported.

Other potential sources of bias

There were no other potential sources of bias identified for two studies (Jenik 2009; Kramer 2001). We judged Schubiger 1997 to be at high risk of bias in this domain because we had to impute the figures for the primary outcomes from percentages and others from a graph. In addition, the exact denominators for the primary outcomes are unclear.

Effects of interventions

See: Summary of findings for the main comparison Restriction of pacifier use versus no restriction for increasing duration of breastfeeding

Comparison: Restricted or no pacifier use versus unrestricted pacifier use

Primary outcomes

We included two out of three RCTs enrolling 1302 healthy fullterm breastfeeding infants for meta-analysis (Jenik 2009; Kramer 2001). Both of the trials contributed to at least one of the primary outcomes, i.e. proportion of infants partially or exclusively breastfed at three and four months of age. Comparison between restricted pacifier use (intervention) and unrestricted pacifier use (control) revealed that there was no difference in the proportion of infants exclusively breastfed at three months (risk ratio (RR) 1.01; 95% confidence interval (CI) 0.96 to 1.07, two studies, 1228 babies, $I^2 = 0\%$, (Analysis 1.1)) and at four months of age (RR 1.01; 95% CI 0.94 to 1.09, one study, 970 babies, moderate-quality evidence (Analysis 1.3)). There was also no difference in the proportion of infants partially breastfed at three months (RR 1.00; 95%; CI 0.98 to 1.02, two studies, 1228 babies, I² = 0%, (Analysis 1.2)), or at four months (RR 0.99; 95% CI 0.97 to 1.02, one study, 970 babies (Analysis 1.4)). Thus, restricted or no pacifier use in fullterm breastfeeding infants after birth or after the establishment of lactation did not significantly affect the prevalence or duration of exclusive or partial breastfeeding up to the age of four months. None of the included studies reported data on the other primary outcomes, i.e. duration of partial or exclusive breastfeeding.

Secondary outcomes

Kramer 2001 reported that avoidance of pacifiers had no effect on cry/fuss behavior at ages four, six, or nine months and had no effect on the risk of weaning before age three months. However, the data were incomplete for analysis. None of the included studies reported data on breastfeeding difficulties (mastitis, cracked nipples, breast engorgement); infant's health (dental malocclusion, otitis media, oral candidiasis, sudden infant death syndrome (SIDS)); and maternal satisfaction and level of confidence in parenting.

DISCUSSION

Summary of main results

We identified three randomised controlled trials (RCTs) (involving 1915 babies) for inclusion in the review. We were only able to include two multicentre RCTs in the analysis. These two trials involved six tertiary hospitals from two different countries, enrolling a total of 1302 women. Meta-analysis of the two trials showed that pacifier use in healthy breastfeeding infants had no significant effect on the proportion of infants exclusively breastfed at three months, and at four months of age, and also had no effect on the proportion of infants partially breastfed at three months and at

four months of age. All of these effect estimates are very close to 1, the line of no effect, and the confidence intervals (CIs) are all remarkably narrow suggesting true evidence of no effect.

Our review suggests that, in highly-motivated mothers, pacifier use was not associated with a reduction in the rate or duration of exclusive or partial breastfeeding, regardless of whether the pacifier was introduced before or after lactation was established.

Overall completeness and applicability of evidence

Mothers enrolled into these trials were highly motivated to continue breastfeeding. Jenik 2009 used extremely restrictive inclusion criteria resulting in inclusion of mothers who had successfully established breastfeeding after two weeks, and excluding those with problems that could interfere with breastfeeding, while Kramer 2001 enrolled mothers after childbirth before lactation was established. These differences in inclusion criteria could partly explain the differences in breastfeeding rates seen at the end of the intervention period. This difference i.e. 34% in Kramer 2001 compared with more that 85% in Jenik 2009, suggests that the effect of the intervention would be similar across a range of breastfeeding rates. The findings of our review suggest that pacifier use before or after breastfeeding is established does not affect duration of breastfeeding when mothers are motivated to breastfeed their infants. The finding of this review, however, may not apply to mothers who are less motivated or who have no desire to breastfeed their infants longer.

This review was unable to evaluate any of our pre-specified secondary outcomes (the effect of pacifier use on breastfeeding difficulties faced by the mothers, and the effect of pacifier on longterm infant health, e.g. dental malocclusion, otitis media, dental caries and sudden infant death syndrome (SIDS)). Further trials are needed to evaluate these effects.

The WHO '*Ten Steps To Successful Breastfeeding*' are valuable guidelines for hospitals. Some recommendations however are based on observational studies. The use of pacifier is a common practice in many populations and thus, without having a solid scientific evidence of its impact on breastfeeding duration, this recommendation should also incorporate evidence from randomised controlled trials. It should be noted that our review provides evidence on which to base recommendations for women who are motivated to breastfeed. The WHO Ten Steps To Successful Breastfeeding of necessity needs to make recommendations taking into account all levels of motivation of women using a birthing facility. The American Academy of Pediatrics task force on SIDS recommends that parents might consider the use of a pacifier at nap and bedtime after breastfeeding is firmly established (AAP 2011). Our evidence does not contradict this recommendation.

Quality of the evidence

Our primary outcome was the proportion of infants with partial or exclusive breastfeeding at three, four or six months. Of these, we judged the longer durations of breastfeeding to be more important and although there were data from two included studies, for the outcome exclusive breastfeeding at four to six months, there was only one study. We therefore rated the quality of evidence as moderate for this outcome. However we noted that the primary outcome of duration of breastfeeding reported in four ways (exclusive and partial breastfeeding at three and four months), consistently showed evidence of no effect with extremely narrow confidence intervals. We did not downgrade for the lack of blinding of the intervention because in both studies there was blinding of the outcome assessor. In addition, we judged duration of breastfeeding to be an objective outcome that would not be influenced by the lack of blinding. We were unable to assess other GRADE outcomes because they were not reported in the trials: duration of full breastfeeding (months); breastfeeding difficulties such as cracked nipples, breast engorgement, mastitis; infant otitis media; infant dental malocclusion.

Potential biases in the review process

We were able to conduct an extensive search according to the methods of Cochrane Pregnancy and Childbirth. Since pacifier use is a non-pharmacological intervention we believe there is a low risk of publication bias, although as noted in feedback previously posted, there is evidence of industry involvement in one of our included studies, (*see* Feedback). A potential bias of this review is that we analysed only two (1302 participants) of our three included studies involving 1915 participants. In an earlier version we pre-specified we would not include studies in our analysis if there was an attrition rate of 20% or higher because we considered such studies to be an extreme risk of attrition bias. For this update the criteria for attrition bias have been updated according to the current recommendations for dealing with attrition (Higgins 2011).

An earlier version of this review aimed to assess the effect of pacifier use compared with no pacifier use. After receiving feedback (Feedback 1) on this version it became apparent that our question would be better stated as it is currently, to assess the effect of restricted pacifier use. This eliminated a potential issue of contamination between the groups which was raised in the feedback. This post hoc change could be regarded as a potential bias of the review.

Agreements and disagreements with other studies or reviews

The proposed mechanism for the relationship between reduced breastfeeding and pacifier use is that when infants use pacifiers

they tend to suck on the breast less, and as a result the milk supply is reduced, and subsequently fails. Our review contradicts the finding of a meta-analysis of 31 cross-sectional and cohort studies (Karabulut 2009) enrolling several thousand infants that reported the use of pacifiers was associated with shortened duration of exclusive and of any breastfeeding before six months of age (RR 2.02; 95% CI 1.62 to 2.51 and RR 2.76; 95% CI 2.08 to 3.7, respectively). However, the Karabulut 2009 review did not include any randomised controlled trials, including the two studies in this review.

AUTHORS' CONCLUSIONS

In motivated mothers, there is moderate-quality evidence that paci-

fier use in healthy term breastfeeding infants before and after lac-

tation is established does not reduce the duration of breastfeeding

up to four months of age. However, there is insufficient informa-

tion on the potential harms of pacifiers on infants and mothers. In

the light of the current review, until further information becomes available on the effects of pacifiers on the infant, mothers who

are well-motivated to breastfeed should be encouraged to make a

Further research is recommended to address the effect of paci-

decision on the use of a pacifier based on personal preference.

Implications for practice

fier use on duration of breastfeeding that include less-motivated women. We also recommend well-designed randomised controlled trials to assess the rate of breastfeeding difficulties faced by mothers associated with pacifier use and the long-term effect of pacifier use on mother and infant health.

ACKNOWLEDGEMENTS

We would like to acknowledge the contributions of the SEA-ORCHID group and members of the Cochrane Australasian Centre for their role in the development of the protocol and first version of the review.

This project was supported by the National Institute for Health Research, via Cochrane Infrastructure funding to Cochrane Pregnancy and Childbirth. The views and opinions expressed therein are those of the authors and do not necessarily reflect those of the Systematic Reviews Programme, NIHR, NHS or the Department of Health.

This research was supported by a grant from the Evidence and Programme Guidance Unit, Department of Nutrition for Health and Development, World Health Organization. The findings, interpretations and conclusions expressed in this paper are entirely those of the authors and should not be attributed in any manner whatsoever to WHO.

REFERENCES

References to studies included in this review

Jenik 2009 {published data only}

Implications for research

Jenik A. Influence of pacifiers on breastfeeding duration. ClinicalTrials.gov (http://clinicaltrials.gov/) (accessed 20 February 2008).

Jenik A, Vain N, Gorenstein A, Jacobi N, the Pacifier & Breastfeeding Study Group. Does the recommendation to use a pacifier influence the prevalence of breastfeeding? Results of a multicenter randomized clinical trial. *Breastfeeding Medicine* 2008;**3**(3):200.

* Jenik AG, Vain NE, Gorestein AN, Jacobi NE, for the Pacifier and Breastfeeding Trial Group. Does the recommendation to use a pacifier influence the prevalence of breastfeeding?. *Journal of Pediatrics* 2009;**155**(3):350–4.

Kramer 2001 {published data only}

* Kramer MS, Barr RG, Dagenais S, Yang H, Jones P, Ciofani L, et al. Pacifier use, early weaning, and cry/fuss behavior: a randomized controlled trial. *JAMA* 2001;**286** (3):322–6.

Kramer MS, Barr RG, Jane R, Yang H, Dagenais S, Jones

P, et al. Pacifier use, breastfeeding, and infant CRY/FUSS behavior: a randomized trial. *Pediatric Research* 2000;**47**(4): 203A.

Schubiger 1997 {published data only}

Kind C, Schubiger G, Schwarz U, Tonz O. Provision of supplementary fluids to breast fed infants and later breast feeding success. *Advances in Experimental Medicine & Biology* 2000;**478**:347–54.

* Schubiger G, Schwarz U, Tonz O. UNICEF/WHO baby-friendly hospital initiative: Does the use of bottles and pacifiers in the neonatal nursery prevent successful breastfeeding?. *European Journal of Pediatrics* 1997;**156**: 874–7.

References to studies excluded from this review

Collins 2004 {published data only}

Collins CT, Ryan P, Crowther CA, McPhee AJ, Paterson S, Hiller JE. Effect of bottles, cups, and dummies on breast feeding in preterm infants: a randomised controlled trial. *BMJ* 2004;**329**(7459):193–8.

Feldens 2013 {published data only}

Feldens CA, Ardenghi TM, Cruz LN, Scalco GP, Vitolo MR. Advising mothers about breastfeeding and weaning reduced pacifier use in the first year of life: a randomized trial. *Community Dentistry & Oral Epidemiology* 2013;**41** (4):317–26.

Howard 2003 {published data only}

Howard CR, Howard FM, Lanphear B, Eberly S, deBlieck EA, Oakes D, et al. Randomized clinical trial of pacifier use and bottle-feeding or cupfeeding and their effect on breastfeeding. *Pediatrics* 2003;**111**(3):511–8.

Additional references

AAP 2011

Task Force on Sudden Infant Death Syndrome, Moon RY. SIDS and other sleep-related infant deaths: expansion of recommendations for a safe infant sleeping environment. *Pediatrics* 2011;**128**(5):1030–9. [PUBMED: 22007004]

Aarts 1999

Aarts C, Hornell A, Kylberg E, Hofyander Y, Gebre-Medhin M. Breastfeeding patterns in relation to thumb sucking and pacifier use. *Pediatrics* 1999;**104**(4):e50.

Barros 1995

Barros FC, Victora CG, Semer TG, Tonioli Filho S, Tomasi E, Weiderpass E. Use of pacifiers is associated with decreased breastfeeding duration. *Pediatrics* 1995;**95**(4):497–9.

Boccolini 2015

Boccolini CS, Lazaro de Carvalho M, Couto de Oliveira MI. Factors associated with exclusive breastfeeding in the first six months of life in Brazil: a systematic review. *Revista de Saude Publica* 2015;**49**(91):1–15.

Caglar 2005

Caglar E, Larsson E, Andersson EM, Hauge MS, Ogaard B, Bishara S, et al. Feeding, artificial sucking habits, and malocclusion in 3-year-old girls in different regions of the world. *Journal of Dentition in Children* 2005;**72**(1):25–30.

Darwazeh 1995

Darwazeh AM, Al Bashir A. Oral candidal flora in healthy infants. *Journal of Oral Pathological Medicine* 1995;**24**(8): 361–4.

Gomes 2006

Gomes CF, Trezza EM, Murade EC, Padovani CR. Surface electromyography of facial muscles during natural and artificial feeding of infants. *Journal of Pediatrics* 2006;**82**(2): 85–6.

Hauck 2005

Hauck FR, Omojokun OO, Siadaty MS. Do pacifiers reduce the risk of sudden infant death syndrome? A metaanalysis. *Pediatrics* 2005;**116**(5):716–23.

Hauck 2011

Hauck FR, Thompson JM, Tanabe KO, Moon RY Vennemann MM. Breastfeeding and reduced risk of sudden infant death syndrome: a meta-analysis. *Pediatrics* 2011; **128**(1):103–10.

Higgins 2011

Higgins JPT, Green S, editors. Cochrane Handbook for Systematic Reviews of Interventions Version 5.1.0 [updated March 2011]. The Cochrane Collaboration, 2011. Available from www.cochrane-handbook.org.

Howard 1999

Howard CR, Howard FM, Lanphear B, DeBlieck EA, Eberly S, Lawrence RA. The effects of early pacifier use on breastfeeding duration. *Pediatrics* 1999;**103**(3):e133.

Jackson 1999

Jackson JM, Mourino AP. Pacifier use and otitis media in infants twelve months of age or younger. *Pediatric Dentition* 1999;**21**(4):255–60.

Kair 2013

Kair LR, Kenron D, Etheredge K, Jaffe AC, Phillipi C. Pacifier restriction and exclusive breastfeeding. *Pediatrics* 2013;**131**(4):e1101–06.

Karabulut 2009

Karabulut E, Yalcin SS, Ozdemi- Geyik P, Karaağ ao ğ lu E. Effect on pacifier use on exclusive and any breastfeeding: meta-analysis. *Turkish Journal of Paediatrics* 2009;**51**(1):35–43.

Labbok 1990

Labbok M, Kosovec K. Towards consistency in breastfeeding definition. *Studies in Family Planning* 1990;**21**(4):226–30.

Levi 2002

Levy SM, Slager SL, Warren JJ, Levy BT, Nowak AJ. Associations of pacifier use, digit sucking, and child care attendance with cessation of breastfeeding. *Journal of Family Practice* 2002;**51**(5):465.

Levin 1971

Levin S. Dummies. *South African Medical Journal* 1971;**45**: 237–40.

Mascarenhas 2006

Mascarenhas ML, Albernaz EP, Da Silva MB, Da Silviera RB. Prevalence of exclusive breastfeeding and its determiners in the first 3 months of life in South Brazil. *Journal de Pediatria* 2006;**82**(4):289–94.

Neifert 1995

Neifert M, Lawrence RA, Seacat J. Nipple confusion: toward a formal definition. *Journal of Pediatrics* 1995;**126**: S125–S129.

Neville 1988

Neville MC, Keller R, Seacat J, Lutes V, Neifert M, Casey C, et al. Studies in human lactation: milk outputs in lactating women during the onset of lactation and full lactation. *American Journal of Clinical Nutrition* 1988;**48**(6):1375–86.

O'Connor 2009

O'Connor NR, Tanabe KO, Siadaty MS, Hauck FR. Pacifiers and breastfeeding: a systematic review. *Archives of Pediatrics & Adolescent Medicine* 2009;**163**(4):378–82.

Pinelli 2000

Pinelli J, Symington A. How rewarding can a pacifier be? A systematic review of nonnutritive sucking in preterm infants. *Neonatal Network : NN* 2000;**19**:41–8.

RevMan 2014 [Computer program]

The Nordic Cochrane Centre, The Cochrane Collaboration. Review Manager (RevMan). Version 5.3. Copenhagen: The Nordic Cochrane Centre, The Cochrane Collaboration, 2014.

Righard 1992

Righard L, Alade MO. Sucking technique and its effect on success of breastfeeding. *Birth* 1992;**19**(4):185–9.

Righard 1998

Righard L. Are breastfeeding problems related to incorrect breastfeeding technique and the use of pacifiers and bottles? . *Birth* 1998;**25**(1):40–4.

Scott 2005

Scott JA, Binns CW, Oddy WH, Graham KI. Predictors of breastfeeding duration: evidence from a cohort study. *Pediatrics* 2005;**117**:e646–e655.

Ullah 2003

Ullah S, Griffiths P. Does the use of pacifiers shorten breastfeeding duration in infants. *British Journal of Community Nursing* 2003;8(10):458–63.

Victora 1997

Victora CG, Behague DP, Barros FC, Olinto MT, Weiderpass E. Pacifier use and short breastfeeding duration: cause, consequence, or coincidence?. *Pediatrics* 1997;**99**(3): 445–53.

Vogel 2001

Vogel AM, Hutchison BL, Mitchell EA. The impact of pacifier use on breastfeeding: a prospective cohort study. *Journal of Paediatrics and Child Health* 2001;**37**(1):58–3.

WHO 1998

WHO. World Health Organization. Evidence for the Ten Steps to Successful Breastfeeding. WHO/CHD/98.9. Geneva: WHO, 1998.

References to other published versions of this review

Jaafar 2011

Jaafar SH, Jahanfar S, Angolkar M, Ho JJ. Pacifier use versus no pacifier use in breastfeeding term infants for increasing duration of breastfeeding. *Cochrane Database* of *Systematic Reviews* 2011, Issue 3. [DOI: 10.1002/ 14651858.CD007202.pub2

Jaafar 2012

Jaafar SH, Jahanfar S, Angolkar M, Ho JJ. Effect of restricted pacifier use in breastfeeding term infants for increasing duration of breastfeeding. *Cochrane Database of Systematic Reviews* 2012, Issue 7. [DOI: 10.1002/ 14651858.CD007202.pub3

* Indicates the major publication for the study

CHARACTERISTICS OF STUDIES

Characteristics of included studies [ordered by study ID]

Jenik 2009

Methods	A multicentre, non-inferiority, RCT. The randomisation was carried out centrally with consecutively numbered, sealed, opaque envelopes containing random-generated num- bers constructed by an independent statistician
Participants	1021 mothers highly motivated to breastfeed their term newborns of birthweight 2500 g or more and who regained weight by 15 days postpartum, were assigned to offer or not to offer pacifiers as part of the advice given on how to comfort crying infants. Mothers with breast problems that could interfere with breastfeeding were not included in the study. The study did not state whether twins were included
Interventions	The group offered pacifiers (n = 528) received a package containing 6 silicone pacifiers and a written guide for parents. They were also informed that other pacifiers could be use according to their preference The group that were not offered pacifier use (n = 493) received a guide with other alternatives for comforting a crying baby At the 3-month assessment, complete data for 499 mother-infants pairs in the group offered pacifiers and 471 in the group not offered pacifiers were available for the main outcome analysis
Outcomes	Primary outcomes: the prevalence of exclusive breastfeeding at 3 months Secondary outcomes: prevalence of exclusive and any breastfeeding at specified ages and duration of any breastfeeding
Notes	The study was carried out at 5 tertiary centres in Argentina. The author stated that the sponsor (International Children Medical Research Association, Switzerland) had no role in any part of the study. However, they acknowledge helpful advice from Peter Weiss, a consultant from a pacifier manufacturer who may be the same Peter Weiss who is the vice president of the funding body

Risk of bias

Bias	Authors' judgement	Support for judgement
Random sequence generation (selection bias)	Low risk	It is reported that the randomisation was carried out centrally with random genera- tion conducted by an independent statisti- cian
Allocation concealment (selection bias)	Low risk	Consecutively numbered, sealed opaque envelopes were used to conceal a randomly- generated assignment. A series of 500 en- velopes was given to research assistants at each participating hospital with instruc- tions to open the envelopes in numerical

Jenik 2009 (Continued)

		sequence and to assign the dyads to the cor- responding group
Blinding of participants and personnel (performance bias) All outcomes	Unclear risk	Not reported. Comment: participant binding is not fea- sible.
Blinding of outcome assessment (detection bias) All outcomes	Low risk	Outcome assessors were 'blinded to the group assignment'.
Incomplete outcome data (attrition bias) All outcomes	Low risk	4.9% (26/528) participants in 'offer paci- fier' group and 4.5% (22/493) in the non- offer pacifier group were lost to follow-up due to various reasons
Selective reporting (reporting bias)	Low risk	None detected.
Other bias	Low risk	None detected.
Kramer 2001		
Methods	Double-blinded RCT.	
Participants	A total of 281 healthy breastfeeding women who were motivated to breastfeed and their healthy term singleton infants recruited in the immediate postpartum period prior to hospital discharge	
Interventions	Participants were randomly allocated to 1 of 2 counselling interventions provided by a research nurse trained in lactation counselling. A basic breastfeeding promotion package was included in both the intervention and control groups The intervention group ($n = 140$) were "asked to avoid pacifiers when the infant cried or fussed" and suggested alternative ways to provide comfort The control group ($n = 141$) "all options were discussed for calming an infant" including pacifier use	
Outcomes	Mothers were asked to complete a validated behaviour diary on 3 consecutive days, at 4, 6 and 9 weeks of age. Study mothers were interviewed at 3 months Primary outcome measures: rate of early weaning at 3 months, 72-hour infant behaviour logs detailing frequency and duration of crying and fussing and pacifier use at 4, 6, 9 weeks	
Notes	The trial was carried out from January 1998 to August 1999 on women giving birth at the Royal Victoria Hospital, a McGill University-affiliatted maternity hospital in Montreal, Quebec	
Risk of bias		
Bias	Authors' judgement	Support for judgement

Kramer 2001 (Continued)

Random sequence generation (selection bias)	Low risk	"Randomisation within each stratum was accomplished us- ing computer-generated random numbers in blocks of 4." "Women were stratified by parity and if multiparous according to whether they had breastfed previously."
Allocation concealment (selection bias)	Low risk	"The assigned allocation was contained in an opaque envelope opened by a research nurse after the consent was obtained."
Blinding of participants and personnel (performance bias) All outcomes	Unclear risk	Not reported. Comment: blinding of the participants is not feasible.
Blinding of outcome assessment (detection bias) All outcomes	Low risk	"Study mothers were interviewed at 3 months by a research as- sistant who was blinded to the intervention status of the mother. "
Incomplete outcome data (attrition bias) All outcomes	Low risk	8.2% (23/281) participants, i.e. 13/140 from pacifier-avoid- ance group, 10/141 from pacifier-advised group lost to follow- up and did not complete the trial
Selective reporting (reporting bias)	Low risk	None detected.
Other bias	Low risk	None detected.

Schubiger 1997

Methods	Multicentre prospective randomised trial (from 10 centres).
Participants	A total of 602 healthy full-term infants (> 37 weeks of gestation, birthweight 2750 g to 4200 g) of mothers who intended to stay in the hospital for 5 days postpartum and planned to breastfeed for more than 3 months. The study did not state whether twins were included
Interventions	UNICEF group (n = 294): "bottles, teats and pacifiers were strictly forbidden"; "supple- ments if medically indicated were administered by cup or spoon" Standard group (n = 308): "pacifiers were offered to all infants without restriction. Supplements were conventionally offered by bottle after breastfeeding" In both groups, the fluid supplements during the first few days consisted of a 10% dextrin-maltose solution. Fluid supplements were considered to be medically indicated in the following situations: babies agitated or screaming after breastfeeding; signs of dehydration (no urine output over 4 hours after day 1); symptoms of hypoglycaemia with blood glucose < 2 mmol/L. In the standard group fluids were more liberally offered About 180 participants in the UNICEF group and 291 participants in the standard group completed the protocol. Almost 40% of the participants in the UNICEF group violated protocol during the first 5 days in the hospital Upon discharge from the hospital, it was left to the mothers of both groups to decide whether to use a pacifier and/or bottle

Schubiger 1997 (Continued)

Outcomes	Incidence of breastfeeding at day 5, and at 2, 4, 6 months, proportion of fully or partially breastfeeding on day 5, sucking behaviour (good, mediocre, insufficient), incidence of fever, incidence of phototherapy. Questionaires administered to mothers at 2, 4, and 6 months were used to collect breastfeeding outcomes after hospital discharge
Notes	Study conducted in Switzerland. Results were reported in 2 separate publications with slight differences in the presentation of results. This study however was not included for analysis due to high attrition bias (almost 40% loss of participants in the intervention group) due to protocol violation in the first weeks of the study

Risk of bias

Bias	Authors' judgement	Support for judgement
Random sequence generation (selection bias)	Unclear risk	"Sealed protocol forms were centrally ran- domised." Comment: The method of random se- quence generation is not described
Allocation concealment (selection bias)	Low risk	"Sealed protocol forms were centrally ran- domised." Comment: Allocation concealment incom- pletely described but likely to have been present
Blinding of participants and personnel (performance bias) All outcomes	Unclear risk	Randomising participants in the same room or ward rather than comparing rou- tines of one ward to another - not feasible to blind participants
Blinding of outcome assessment (detection bias) All outcomes	Unclear risk	Blinding of clinician and outcome assessor is not described. However it is unlikely that they were blinded to the intervention
Incomplete outcome data (attrition bias) All outcomes	High risk	The rate protocol violators is approxi- mately 15% and 5.5% respectively and the rate of lost to follow-up is 7.8% and 4.2%. Thus, the total dropout rate is 22% ver- sus 9.7%, respectively after 70 protocol vi- olaters due to pacifier use included into the analysis The other protocol violaters were due to bottle feeding, failure to spoon/cup feed, early discharge and others
Selective reporting (reporting bias)	Low risk	Protocol not available. All expected out- comes reported.

Schubiger 1997 (Continued)

|--|

RCT: randomised controlled trial

Characteristics of excluded studies [ordered by study ID]

Study	Reason for exclusion
Collins 2004	This RCT aimed to determine the effect of artificial teats and cup on breastfeeding in preterm infants and not term infants, our pre-specified inclusion criteria
Feldens 2013	This was an RCT examining the effect of home visits for the purpose of giving breastfeeding advice as well as advice about pacifier use. The control group treatment was not described. The primary outcome was pacifier use
Howard 2003	This RCT evaluated the effect of bottle feeding and pacifier use versus cup feeding and delayed pacifier use in breastfeeding infants. Infants in both the intervention and the control group used pacifiers and hence there is no comparison between pacifier use and non-pacifier use in breastfeeding infants. The study is excluded because the study population do not meet our inclusion criteria, as it included women who did not intend to breastfeed. Furthermore, the results for breastfeeding duration are presented as adjusted odds ratios and the primary data are not reported. Additionally, our review did not have an outcome 'breastfeeding at 5 weeks', as this is too short a duration to be clinically meaningful

RCT: randomised controlled trial

DATA AND ANALYSES

Outcome or subgroup title	No. of studies	No. of participants	Statistical method	Effect size
1 Proportion of infants exclusively breastfed at 3 months	2	1228	Risk Ratio (M-H, Fixed, 95% CI)	1.01 [0.96, 1.07]
2 Proportion of infants partially breastfed at 3 months	2	1228	Risk Ratio (M-H, Fixed, 95% CI)	1.00 [0.98, 1.02]
3 Proportion of infants exclusively breastfed at 4 months	1	970	Risk Ratio (M-H, Fixed, 95% CI)	1.01 [0.94, 1.09]
4 Proportion infants partially breastfed at 4 months	1	970	Risk Ratio (M-H, Fixed, 95% CI)	0.99 [0.97, 1.02]

Comparison 1. Restricted pacifier use versus unrestricted

Analysis I.I. Comparison I Restricted pacifier use versus unrestricted, Outcome I Proportion of infants exclusively breastfed at 3 months.

Review: Effect of restricted pacifier use in breastfeeding term infants for increasing duration of breastfeeding

Comparison: I Restricted pacifier use versus unrestricted

Outcome: I Proportion of infants exclusively breastfed at 3 months

Study or subgroup	Restricted pacifier use n/N	Unrestricted pacifier use n/N			Risk Ratio ed,95% Cl		Weight	Risk Ratio M-H,Fixed,95% Cl
Jenik 2009	406/471	428/499					90.6 %	1.00 [0.96, 1.06]
Kramer 2001	46/127	44/131					9.4 %	1.08 [0.77, 1.51]
Total (95% CI)	598	630		•	•		100.0 %	1.01 [0.96, 1.07]
Total events: 452 (Restricte	ed pacifier use), 472 (I	Unrestricted pacifier u	se)					
Heterogeneity: $Chi^2 = 0.21$, df = 1 (P = 0.65); l ²	=0.0%						
Test for overall effect: $Z =$	0.41 (P = 0.68)							
Test for subgroup difference	es: Not applicable							
			0.5	0.7	I I.5	2		
			Favours pa	cifier use	Favours r	estriction		

Analysis 1.2. Comparison I Restricted pacifier use versus unrestricted, Outcome 2 Proportion of infants partially breastfed at 3 months.

Review: Effect of restricted pacifier use in breastfeeding term infants for increasing duration of breastfeeding

Comparison: I Restricted pacifier use versus unrestricted

Outcome: 2 Proportion of infants partially breastfed at 3 months

Study or subgroup	Restricted pacifier use n/N	Unrestricted pacifier use n/N			iisk Ratio ed,95% Cl		Weight	Risk Ratio M-H,Fixed,95% Cl
Jenik 2009	468/471	494/499			•		82.0 %	1.00 [0.99, 1.02]
Kramer 2001	103/127	107/131		-	-		18.0 %	0.99 [0.88, 1.12]
Total (95% CI)	598	630			•		100.0 %	1.00 [0.98, 1.02]
Total events: 571 (Restricted	ed pacifier use), 601 (Unrestricted pacifier use)						
Heterogeneity: $Chi^2 = 0.1$	3, df = 1 (P = 0.72); l ²	2 =0.0%						
Test for overall effect: Z =	0.15 (P = 0.88)							
Test for subgroup difference	es: Not applicable							
					. I			
			0.5	0.7	1.5	2		

Favours pacifier use

Favours restriction

Analysis 1.3. Comparison I Restricted pacifier use versus unrestricted, Outcome 3 Proportion of infants exclusively breastfed at 4 months.

Review: Effect of restricted pacifier use in breastfeeding term infants for increasing duration of breastfeeding

Comparison: I Restricted pacifier use versus unrestricted

Outcome: 3 Proportion of infants exclusively breastfed at 4 months

Study or subgroup	Restricted pacifier use n/N	Unrestricted pacifier use n/N			Risk Ratio (ed,95% Cl		Weight	Risk Ratio M-H,Fixed,95% Cl
Jenik 2009	354/471	371/499					100.0 %	1.01 [0.94, 1.09]
Total (95% CI)	471	499			•		100.0 %	1.01 [0.94, 1.09]
Total events: 354 (Restrict	ed pacifier use), 371 (Unrestricted pacifier us	se)					
Heterogeneity: not applica	ble							
Test for overall effect: $Z =$	0.29 (P = 0.77)							
Test for subgroup difference	ces: Not applicable							
			0.5	0.7	I I.5	2		
			Favours pa	cifier use	Favours	restriction		

Analysis I.4. Comparison I Restricted pacifier use versus unrestricted, Outcome 4 Proportion infants partially breastfed at 4 months.

Review: Effect of restricted pacifier use in breastfeeding term infants for increasing duration of breastfeeding

Comparison: I Restricted pacifier use versus unrestricted

Outcome: 4 Proportion infants partially breastfed at 4 months

Study or subgroup	Restricted pacifier use	Unrestricted pacifier use		ł	Risk Ratio		Weight	Risk Ratio
	n/N	n/N		M-H,Fi	ked,95% Cl			M-H,Fixed,95% Cl
Jenik 2009	452/471	482/499			-		100.0 %	0.99 [0.97, 1.02]
Total (95% CI)	471	499			•		100.0 %	0.99 [0.97, 1.02]
Total events: 452 (Restricte	ed pacifier use), 482 (I	Unrestricted pacifier use)						
Heterogeneity: not applica	ble							
Test for overall effect: $Z =$	0.52 (P = 0.61)							
Test for subgroup difference	es: Not applicable							
				I		1		
			0.5	0.7	I I.5	2		
		Fa	vours pa	acifier use	Favours	restriction		

FEEDBACK

Di Mario, 6 July 2011

Summary

Pacifier use and breastfeeding [1] is an issue that is highly relevant to health professionals and families, for example this topic was the most accessed among Evidence Updates registrants (http://plus.mcmaster.ca/EvidenceUpdates) and it is relevant to one of the ten steps to successful breastfeeding of the WHO-UNICEF Baby Friendly Hospital Initiative [2].

We believe that this Cochrane review, stating that pacifier does not reduce breastfeeding rates, is severely flawed and biased and therefore should be promptly revised. Here below is our criticism in detail.

The analysis is based only on two randomized controlled trials (RCTs) [3,4]. Validity of the review authors conclusions is limited as they have excluded from the review a third RCT which shows an association between pacifier use and breastfeeding discontinuation at four weeks [5]. The reason for this exclusion is reported as being that both groups were exposed to pacifier. Actually, the intervention group was exposed to pacifier soon after birth while the control group was advised to avoid pacifiers up to five weeks of life of the newborn. Therefore, data comparing breastfeeding practice before five weeks of life could have been appropriately included in the review, or at least commented on.

In addition, the two studies included in the review were not designed to answer the clinical question about the effect of pacifier use for healthy full-term newborns whose mothers have initiated breastfeeding and intend to exclusively breastfeed, on the duration of breastfeeding. These two trials assessed the effects on breastfeeding of interventions aimed at reducing the use of pacifiers; they did not assess the effect of pacifiers on breastfeeding. Mothers in the pacifier group used it in 71% of cases, while mothers in not pacifier group used it in 44% of cases (overall rates). Contamination between two treatment arms points to no difference or inconclusive results. Your conclusions of a null effect of pacifier on breastfeeding success based only on two studies with high contamination rate are therefore falsely reassuring.

Major problems of the studies included in the review are insufficiently discussed. The larger of the two included studies (1021 infants out of a total of 1302) [3], has exclusion and inclusion criteria so strict that the population observed is extremely selected, limiting the external validity of the conclusions, which is not even mentioned. For example, participating hospitals had established breastfeeding programs, with early initiation of breastfeeding, lactation consultants, and unrestricted rooming-in. Mothers were encouraged to avoid pacifier use until breastfeeding was well established. At term healthy infants, exclusively breastfeeding, whose mothers reported an intention to breastfeed for at least three months, not using pacifiers and with lactation well established at the age of 2 weeks were included. Exclusion criteria were breast problems that could interfere with breastfeeding (persistently sore nipples, mastitis, earlier breast surgery, and severely flat or inverted nipples). Mothers who communicated a preference in the introduction or not of a pacifier were also excluded. Further evidence that this study assessed an extremely selected population of women is the remarkably high rate of exclusive breastfeeding at three months for both groups (> 85%), much higher than the rate of exclusive breastfeeding at three months in 2002) [6,7]. Finally the authors of the study powered the sample to perform an analysis based on intention to treat, but as the trial was non-inferiority, the 'according to protocol' analysis would have been more appropriate [8]. Unfortunately, as the authors admit, the study sample was not sufficiently large to adequately perform this analysis.

The second RCT included in the review also suggests that the null effect of pacifier on breastfeeding could be a false conclusion [4]. As there was a high contamination rate, results are presented based on actual exposure (observational analysis) in addition to the analysis based on randomized groups. This observational analysis showed a significant difference between pacifier users and not users for weaning by 3 months (RR: 1.9; 95%CI: 1.1, 3.3). Although observational studies are not reliable for assessing the association between pacifier use and breastfeeding practice, due to residual confounding and reverse causality, we think that RCTs with low compliance and high contamination, as in this study, cannot provide a valuable answer, especially when no differences among groups are detected. None of these issues were adequately discussed in this Cochrane review.

Finally, we believe that a potentially very relevant conflict of interest in one of the trials included [3] was not mentioned: the authors of the study report as a funding source an association (the International Children Medical Research Association) whose characteristics are unclear, since it is not possible to find any information on it in the web. The only other citation of this association we have traced is a letter by Dr Peter PW Weiss to Pediatrics [9] criticizing a paper that reported a relationship between reduced pacifier use and reduced acute otitis media incidence. Is he maybe the same Peter Weiss, consultant for a manufacturer of pacifiers, that appears in the acknowledgment section of the trial report [3]? A Dr Peter Weiss is also the vice-president (the president is unknown) of the International Children Medical Research Association, created in Switzerland by a company founded by the same manufacturers of pacifiers. Should this be made clear to the readers of the Cochrane review?

Our view is that these issues raise questions about the validity of the conclusions of this Cochrane review. Considering that Cochrane reviews represent a seal of quality among health professionals and the public, we think that it is responsibility of the Cochrane Collaboration to scrutinize the evidence selection, its critical appraisal and the validity of the conclusions, specially for a hot topic relevant for public health, as is the case for breastfeeding.

Simona Di Mario¹, Adriano Cattaneo², Vittorio Basevi¹, Nicola Magrini¹

¹ NHS CeVEAS, NHS Centre for the Evaluation of the Effectiveness of Health Care, WHO Collaborating Centre for Evidencebased Research Synthesis and Guideline Development in Reproductive Health, Emilia-Romagna, V. le L. Muratori 201, Modena, Italy, 41100

² Unit for Health Services Research and International Health, WHO Collaborating Centre for Mother and Child Health, Institute of Child Health, IRCCS Burlo Garofolo, Trieste, Italy

References

1. Jaafar SH, et al. Pacifier use versus no pacifier use in breastfeeding term infants for increasing duration of breastfeeding. Cochrane Database Syst Rev. 2011 Mar 16;3:CD007202.

2. Kramer MS, et al; PROBIT Study Group (Promotion of Breastfeeding Intervention Trial). Promotion of Breastfeeding Intervention Trial (PROBIT): a randomized trial in the Republic of Belarus. JAMA 2001;285:413-20.

3. Jenik AG, et al; Pacifier and Breastfeeding Trial Group. Does the recommendation to use a pacifier influence the prevalence of breastfeeding? J Pediatr 2009;155:350-4.e1.

4. Kramer MS, et al. Pacifier use, early weaning, and cry/fuss behavior: a randomized controlled trial. JAMA 2001;286:322-6.

5. Howard CR, et al. Randomized clinical trial of pacifier use and bottle-feeding or cupfeeding and their effect on breastfeeding. Pediatrics 2003;111:511-8.

6. Cuoghi C, et al. Prevalence of breastfeeding in Emilia-Romagna Region in 2008. [Prevalenza dell'allattamento al seno in Emilia-Romagna. Ricerca anno 2008] Fifth Edition. Bologna: Regione Emilia-Romagna; 2010 [Italian].

7. Statistics Health and Diseases. Breast-feeding, children born 2002. The National Board of Health and Welfare. Centre for epidemiology. Stockholm 2004 [Swedish, English summary].

8. Gøtzsche PC. Lessons from and cautions about noninferiority and equivalence randomized trials. JAMA 2006;295:1172-4 9. Weiss PP, Nowak AJ. Pacifier as a risk factor for acute otitis media. Pediatrics 2002;109:351-2.

Reply

We thank De Mario et al for their comments, and have responded in the order they made their comments.

We disagree that our review is 'severely flawed and biased'. The protocol and review have been prepared according to Cochrane methods. The study by Howard et al is excluded because the study population do not meet our inclusion criteria, as it included women who did not intend to breastfeed. Also, the results for breastfeeding duration are presented as adjusted odds ratios and the primary data are not reported. Finally, our review did not have an outcome 'breastfeeding at five weeks, as this is too short a duration to be clinically meaningful. Whilst preparing this response we noticed that the text in 'types of participants' was not as explicit as the text in our objectives. We have therefore modified 'types of participants' so that it matches the objectives.

We agree our review is about the effect of recommending restricted pacifier use. For clarification we have modified the title of the review, and the background text. This clarification also means that contamination between the two intervention groups is no longer an issue. In addition, we disagree that contamination could have been the reason for the null effect. If the high baseline rate of pacifier use had any diluting effect on the final pooled results it would be very small, as the relative risks were consistently close to 1.00 with extremely tight confidence intervals. This is now clarified in the discussion.

Di Mario, Cattaneo, Basevi and Magrini wrote: Major problems of the studies included in the review are insufficiently discussed. The larger of the two included studies (1021 infants out of a total of 1302) [3] has exclusion and inclusion criteria so strict that the population observed is extremely selected, limiting the external validity of the conclusions, which is not even mentioned. For example, participating hospitals had established breastfeeding programs, with early initiation of breastfeeding, lactation consultants, and unrestricted rooming-in. Mothers were encouraged to avoid pacifier use until breastfeeding was well established. At term healthy infants, exclusively breastfeeding, whose mothers reported an intention to breastfeed for at least three months, not using pacifiers and with lactation well established at the age of two weeks were included. Exclusion criteria were breast problems that could interfere with breastfeeding (persistently sore nipples, mastitis, earlier breast surgery, and severely flat or inverted nipples). Mothers who communicated a preference in the introduction or not of a pacifier were also excluded. Further evidence that this study assessed an extremely selected population of women is the remarkably high rate of exclusive breastfeeding at three months for both groups (> 85%), much higher than the rate of exclusive breastfeeding at three months in 2002) [6,7]. Finally the authors of the study powered the sample to perform an analysis based on intention to treat, but as the trial was non-inferiority, the 'according to protocol' analysis would have been more appropriate [8]. Unfortunately, as the authors admit, the study sample was not sufficiently large to adequately perform this analysis.

The report of Jenik 2009 does state this was a non-inferiority trial. Whilst an 'according to protocol analysis' might have been appropriate for this trial, that is not relevant for this review as we specified we would use intention-to-treat analysis, which complies with Cochrane methods. We have included a paragraph in the discussion about external validity of the included trials.

We agree that the high contamination between intervention groups in Kramer 2001 may have had a diluting effect, and have included this in the discussion.

Jenik 2009 states that the sponsors had no role in any part of the study. However, the report does acknowledge helpful advice from Peter Weiss. We agree this may be the same Peter Weiss who is the vice president of the funding body, as well as a consultant for a pacifier company. We have now included this information in the Table of 'Characteristics of Included Studies'.

Contributors

Jacqueline J Ho, Sharifah Halimah Jaafar, Shayesteh Jahanfar

Paulussen, 21 March 2012

Summary

There is a mistake in this review. In the table of characteristics of included studies, Kramer 2001 is stated to have 140 women in the intervention group (avoid pacifiers), and 141 women in the control group (use a pacifier). Under incomplete data it states data were available for 127 women in the intervention group (avoid pacifiers) and 131 in the control group (use a pacifier). In the data analysis, data for this study from the intervention and control group are switched. It should be 44/131 for the use pacifier group (not 46/127) and 46/127 for the avoid pacifier group (not 44/131). This means that the total and risk ratio are also incorrect. [Feedback received from Valérie Paulussen, 7 February 2012]

Reply

We thank Valérie Paulussen for pointing out this mistake, which we have now corrected in this update. The correction does not alter or change the finding and conclusion of the review.

Contributors

Sharifah Halimah Jaafar

WHAT'S NEW

Date	Event	Description
30 June 2016	New search has been performed	Search updated 30 June 2016 and one new study was identified and excluded. We updated and rearranged the Background under the standard headings. We have also rearranged the 'Risk of bias' assessment under standard headings. This resulted in a decision to move one study previously in our qualitative analysis, to our quantitative analysis. We selected outcomes for inclusion in a 'Sum- mary of findings' table and included the 'Summary of findings' table in this updated version of the review. We rewrote the Plain language summary in a structured for- mat. We also corrected a typographical error in our feed- back to Di Mario et al
30 June 2016	New citation required but conclusions have not changed	For this update we identified one new trial report, which we excluded (Feldens 2013).

HISTORY

Date	Event	Description
1 May 2012	New citation required but conclusions have not changed	Review updated and title changed from "Pacifier use versus no pacifier use in breastfeeding term infants for increasing duration of breastfeeding" to "Effect of restricted pacifier use on breastfeeding duration", as detailed in the authors' response to feedback - see Feedback 1.
1 May 2012	Feedback has been incorporated	Authors' response to feedback from Di Mario added (<i>see</i> Feedback 1); and feedback from Paulussen and authors' response added (<i>see</i> Feedback 2).
14 March 2012	New search has been performed	Search updated. No new trial reports identified.
22 December 2011	Feedback has been incorporated	Comments from Simona Di Mario, Adriano Catta- neo, Vittorio Basevi and Nicola Magrini added - see Feedback.

CONTRIBUTIONS OF AUTHORS

Sharifah Halimah is the main author and guarantor for the review. She wrote the first draft of the protocol; provided a clinical and policy perspective as well as providing general advice on the development of the protocol. For the review she assessed studies for inclusion, assessed trial quality and extracted and analysed the data, and wrote the review. For this update she rewrote the background and updated other sections of the review.

Jacqueline Ho provided general comments and advice from the protocol development to the completion of the review and provided extensive input for this update. She assessed trial quality where disagreement arose in the decision to include or exclude trials. She revised the Plain language summary for the update and prepared the 'Summary of findings' table.

Shayesteh Jahanfar provided input into the protocol development as well as the review. She independently assessed the quality of the trials, extracted and analysed the data. She also wrote the Plain language summary of the review. She critically evaluated the update and made recommendations.

Mubashir Angolkar provided general comment, proof read the draft of the protocol as well as the review.

DECLARATIONS OF INTEREST

None known.

SOURCES OF SUPPORT

Internal sources

- University Kuala Lumpur Royal College of Medicine Perak, Malaysia.
- Penang Medical College, Malaysia.
- Jawaharlal Nehru Medical College Campus, Belgaum, India.
- Ipoh Specialist Hospital, Perak, Malaysia.

External sources

• SEA ORCHID, Malaysia.

• Evidence and Programme Guidance Unit, Department of Nutrition for Health and Development, World Health Organization, Switzerland.

DIFFERENCES BETWEEN PROTOCOL AND REVIEW

The methods have been updated to reflect the latest *Cochrane Handbook for Systematic Reviews of Interventions* (Higgins 2011) and the Cochrane Pregnancy and Childbirth Group's methodological guidelines. We are no longer excluding studies from analysis based on high attrition rates, but are instead planning on conducting sensitivity analysis to explore the effects of high attrition.

In this update, it has been clarified that the intervention is "restricted pacifier use" and the control is "unrestricted pacifier use".

The title has been changed from "Pacifier use versus no pacifier use in breastfeeding term infants for increasing duration of breastfeeding" to "Effect of restricted pacifier use on breastfeeding duration", as detailed in the authors' response to feedback - see Feedback 1.

INDEX TERMS

Medical Subject Headings (MeSH)

*Lactation; *Motivation; Breast Feeding [psychology; *statistics & numerical data]; Pacifiers [adverse effects; *utilization]; Randomized Controlled Trials as Topic; Time Factors

MeSH check words

Female; Humans; Infant; Infant, Newborn